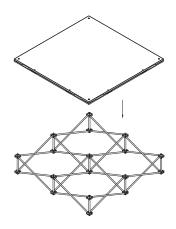


Smart Stage Product manuals



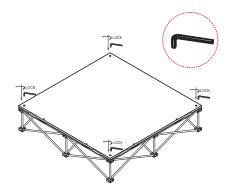
How to assemble smart stage?

Step 1: Unfold Smart Stage Riser Legs, and Place the Stage Platform On Riser Legs.



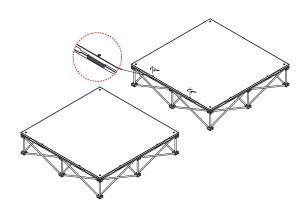


 $\begin{tabular}{ll} Step~2~: Remove~the~Enclosed~Hex~Key~from~the~Smart~Stage~Platform~and~Lock~the~Stage~Platform~and~Riser~Together~\\ \end{tabular}$





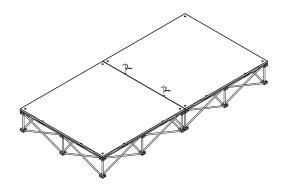
Step 3: Align Smart Stage Decks.





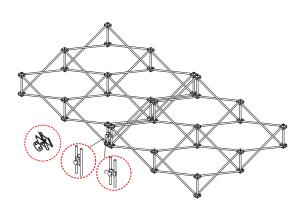


Step 4: Lock Stage Platforms Together (same height).



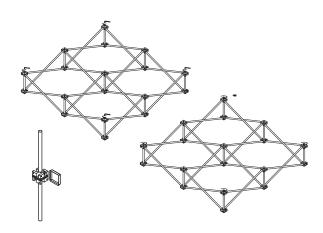


Step 5: User Riser Clamps to Lock Risers Of Different Heights (Same Heights also).





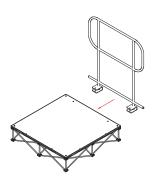
Step 6: Stacking Riser Legs For Greater Heights Using Stacking Kits.



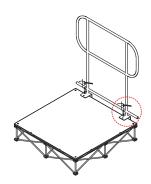




Step 7: Slide Guard Rail over modular stage platforms with pre-drilled holes.



Step 8: secure the guardrail with included bolt and hex key.



Step 8: Secure the guardrails by bolting.

